Designing Interactive Systems I Midterm Exam Discussion, Introduction to Week 7, and Project Kickoff

Oliver Nowak & Krishna Subramanian Media Computing Group, RWTH Aachen University

WS 2019/2020 http://hci.ac/dis







Project Theme & Milestone #1

Prof. Dr. Jan Borchers: Designing Interactive Systems I • WS 2019/20 https://www.bournemouth.ac.uk/ 2





How Project Mentoring Works

- We will offer a project theme and some sample topics.
- Sample topics: Only to give you an idea of what sort of projects we are looking for; you are encouraged to work on your own topic.
- You will observe users in the real-world and/or interview them to identify problems.
- We will mentor you in the Studios to follow the correct process.







Project Groups

- 5 members per group
- Try to find members who will complement your skills
- Skills needed for the project
 - Creativity
 - Meticulous problem solving
 - Visual design
 - People skills
 - Not so much of programming





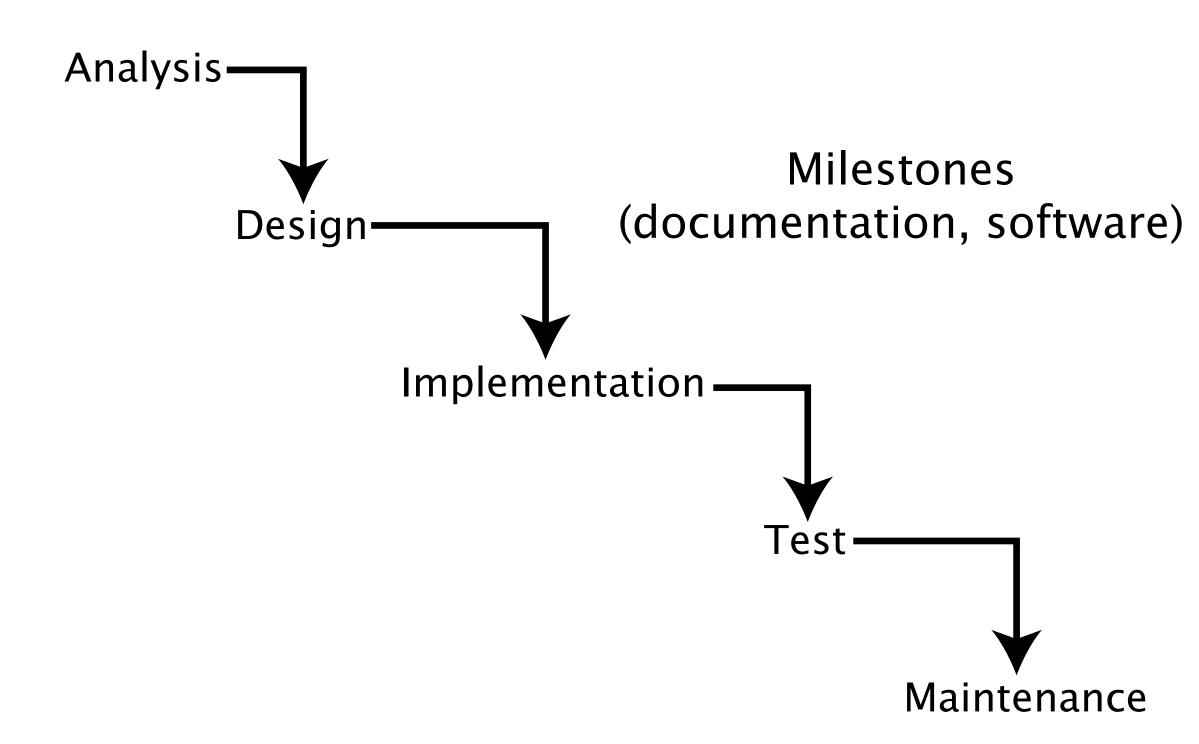
Design Process

Prof. Dr. Jan Borchers: Designing Interactive Systems I • WS 2019/20 6





Waterfall Model for Designing Interfaces? No.



7

- What could go wrong?
 - In reality, plans change
 - Wrong assumptions are hard to detect & fix early








How to Classify Users?








How to Generate Ideas As A Team?






Bob Walkingstmewhere Tim Brawn Bob 10 glasses register Tim's Name



How to Communicate Your Idea to **Others?**











What Next?

- By next Tuesday, Dec. 10, submit the solution for milestone 1 on Moodle.

2nd milestone will be released this Friday, and will be due next Friday 1 pm.



